

9

HIGH SPEED RAPID DOOR ENVICO MICRO

On Coor solutions



HIGH SPEED RAPID DOOR ENVICO MICRO

Envico Micro is the original Rapid Door to be manufactured in NZ and is still the most reliable, durable and hard working door available. These doors provide all the benefits one would expect from a rapid roll door including; higher productivity, superior environment control, safer working conditions and increased compliance control. The Envico Micro comes standard with innovative features like the flexible soft bottom edge and automatic relocation system. These features are designed to provide minimal down time as a result of collisions by fork traffic. Costly repair and replacement of bottom rails also become a thing of the past.

FEATURES:

- Curtain self relocating
- Robust & reliable
- Fast opening & closing times
- Low running & maintenance
 cost
- Easily customised to suit customer requirements

APPLICATIONS

- Food production facilities
- Coolstores
- Fruit & vegetable packhouses
- Vermin or pest control
- Incubator rooms
- Car washes
- Supermarkets





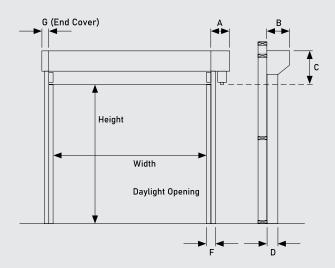


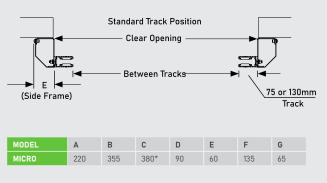
otects product & pedestrians




PRODUCT SPECIFICATION

TECHNICAL DATA	MICRO
Application	As an interior or exterior door
Wind resistance	Class 2 - EN 12424
Door dimension (mm)	
(DW min./max.)	2000/4000 mm
(DH min./max.)	2000/4000 mm
Door area	16 m2
SURFACE MATERIAL	
Side frames	Zinc with silver powder-coated finish (RAL 9018)
Side frame covers and tracks	Anodised aluminium covers
Top roll cover	Zinc with silver powder-coated Finish (RAL 9018)
End covers – standard	Fibreglass – dark grey (RAL 9011)
Motor cover – fully enclosed	Zinc with silver powder-coated finish (RAL 9018)
DOOR CURTAIN	
Doorblade	Continuous 900g/m² ripstop PVC
Colour options	A number of RAL colours available
Vision (windows)	2 rows of windows standard
Vision or ventilation panels	Up to 4 rows
DRIVE UNIT/CONTROL SYSTEM	
Variable speed drive	Standard
Motor power	1.1kW
Opening/closing speed up to max.	2.0/0.8 m/s
Fuse protection	10 A
Control voltage	24 V DC
Protection degree	IP 56
Mains connection	1/(N)/PE 230, 50Hz
SAFETY	
Soft bottom flexible edge	Standard
Inline photocells	Standard
Adjustable down speed for high pedestrian areas	Standard
Traffic light function	Option





* 500mm when door height is over 3000mm high ** 215mm when 130mm track is used





Action Door Solutions Ltd 06 879 6405 sales@actiondoorsolutions.co.nz actiondoorsolutions.co.nz 13-15 Chatham Road, Flaxmere, Hastings 4120